

Honda CB650F Radiator Guard

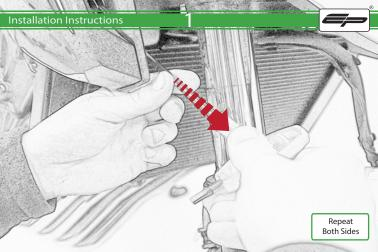
Installation Instructions

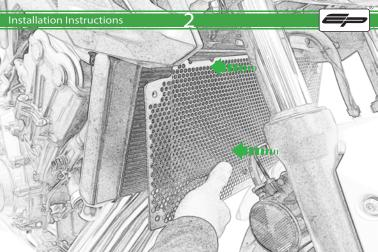



## Kit Contents PRN013925


- A 2 x Rubber Bungs
- B 4 x M5 Black Washers
- © 4 x M5 x 8 Black Button Head Bolts
- 12 x Rubber Pads

















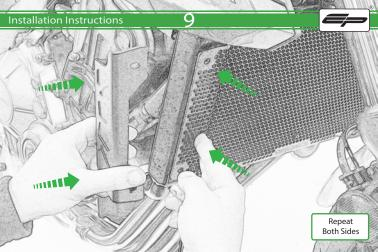


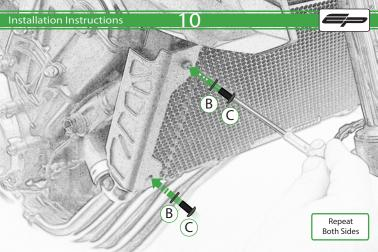
















## ESSENTIAL CHECKS /



It is recommended that periodic inspections are made to ensure that dirt and debris have not become trapped between the guard and the radiator/oil cooler. Such dirt and debris would reduce the cooling efficiency of the radiator/oil cooler.

It is recommended that periodic inspections are made to ensure that all fixings are fully tightend.





www.evotech-performance.com