

Accessory

REAR FENDER P/N 08P72-MJC-A00 Application

CBR600RR

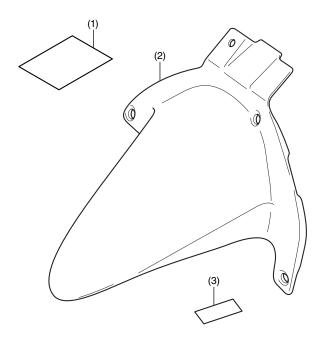
Publication No.

MII 14239

Issue Date

August 2012

PARTS LIST



No.	Description	Qty
(1)	Installation Instruction URL	1
(2)	Rear fender	1
(3)	Protective tape	1

SUPPLIES REQUIRED

Isopropyl alcohol Shop towel

TORQUE INFORMATION

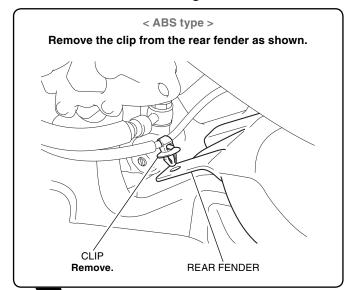
Refer to the Service Manual for the torque values of the removed parts.

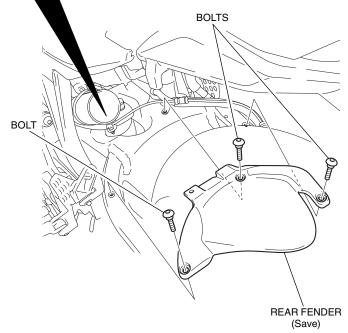
INSTALLATION

ACAUTION

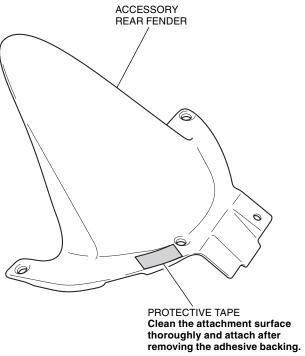
• To prevent burns, allow the engine, exhaust system, radiator, etc., to cool before installing the accessory.

- 1. Refer to the Service Manual for the motorcycle, remove the motorcycle parts.
 - Take care not to damage the brake hose.





2. Attach the protective tape to the accessory rear fender in the position shown.



3. Install the accessory rear fender in the reverse order of removal.